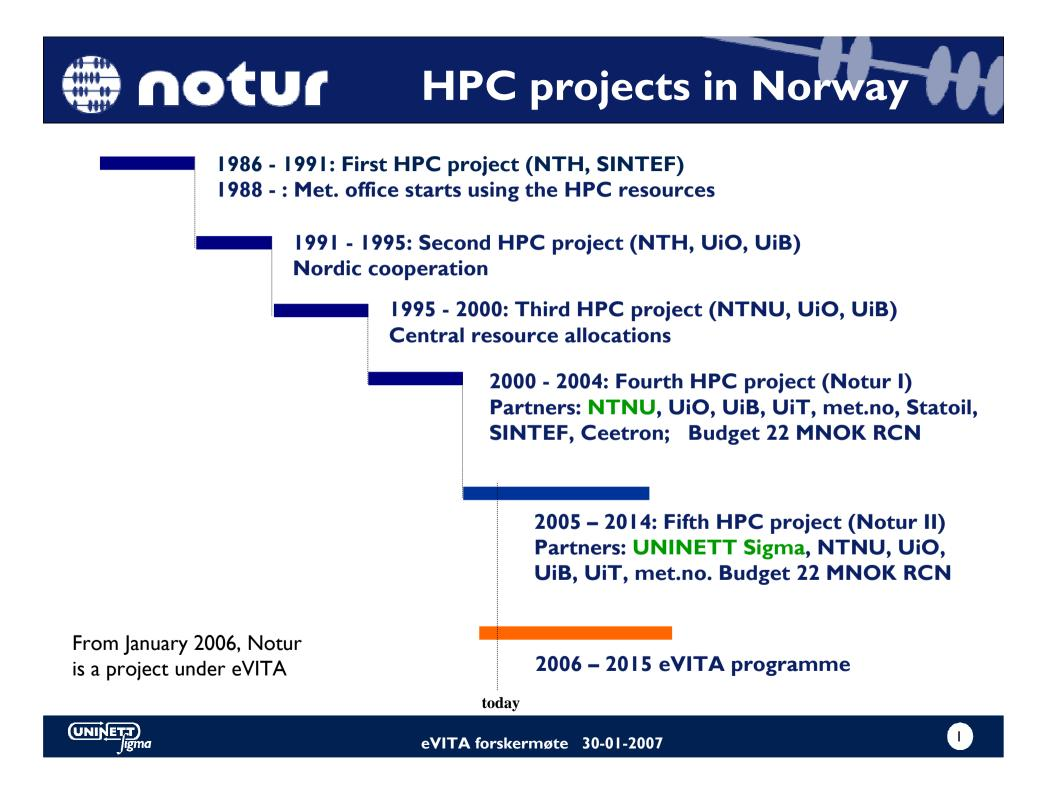


The Norwegian Metacenter for Computational Science - Notur II

Jacko Koster

www.notur.no





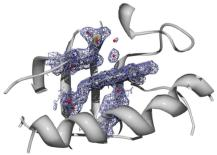


Notur is the national infrastructure project for computational science in Norway

The project provides resources and services to

- education and research at universities and colleges
- operational weatherforecasting and research at the Meteorological institute
- research and engineering at research institutes and industry who contribute to the project

Project duration: 2005-2014 Budget 2005: 21.7 MNOK from RCN 2006: 21.7 + 3.0 MNOK from RCN



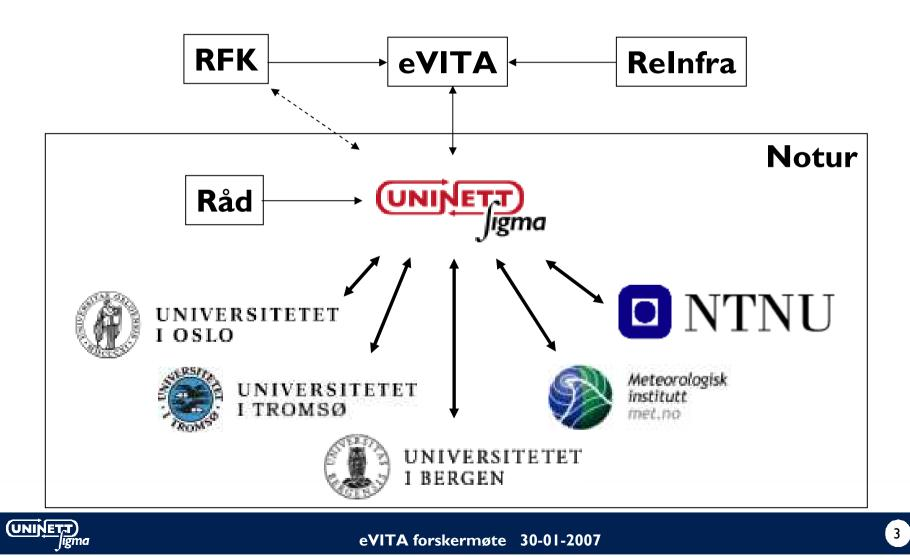




partners



Norges forskningsråd

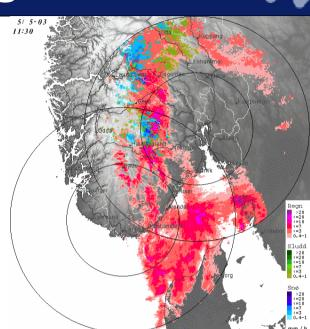


partial goals

- Provide a powerful and cost-effective infrastructure for computational science
- Enable efficient utilization of the infrastructure

notur

- Develop a national grid for computation and data
- Establish international collaboration in infrastructure and computational science
- Disseminate computational science as an important discipline









INFRASTRUCTURE

infrastructure = hardware + software + services + support



From desktop to HPC ...

notur

Storage Disk, tape, ...

Networks Mbps, Gbps, lambda, ...

Instruments Scientific, medical, sensor, ... **Tools** basic utilities, authorization, authentication, ...

Grid connect hardware, middlewares, ... End-user functionality

interfaces, APIs, ...

Performance

responses, turnaround, throughput, efficiency, optimal resource utilization

Quality Assurance

Access, reliability, predictability, availability, fault-tolerance, ...

Operations Monitoring, tuning,

maintenance, upgrades, ...

User &

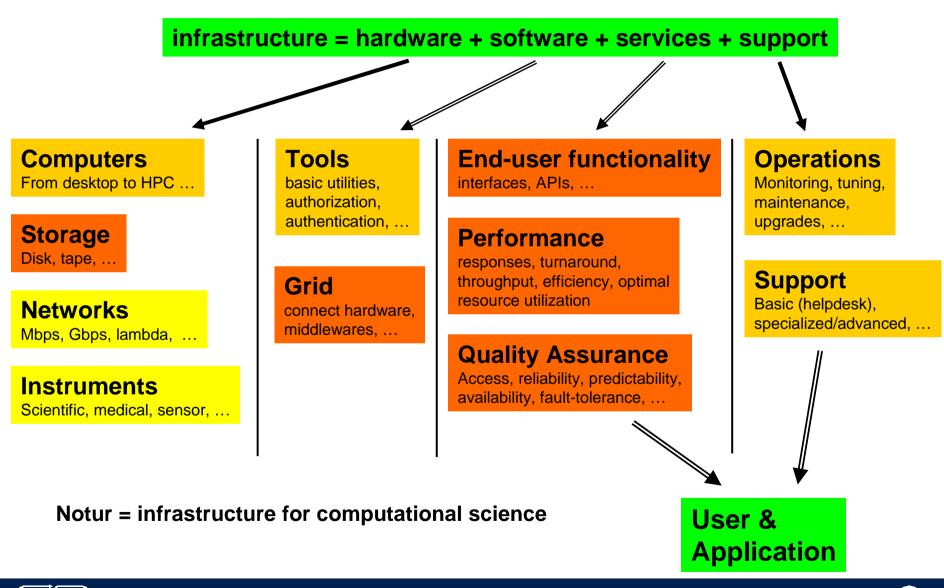
Application

Support Basic (helpdesk), specialized/advanced, ...



5

INFRASTRUCTURE



UNINETT) Jigma

notur

6

INFRASTRUCTURE

A national infrastructure for computational science to ...

- coordinate investments in hardware and software
- provide heterogeneous resources

notur

- allow aggregation/sharing of resources
- allow aggregation/sharing of competence
- provide cost-efficient solutions
- provide nation-wide sustained services (standardization, interoperation, harmonization, policies)
- •







Why computational science?

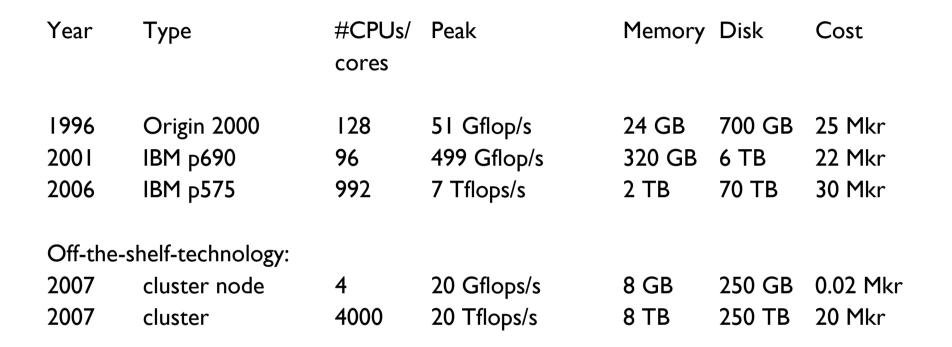
- Replace field/laboratory experiments by simulation
- Explore territory where experiments are impossible
- Validate theory
- Predict

Why high-performance computers?

- For time-critical applications, e.g., weatherforecast
- Solve large-scale compute-/data- intensive problems
- Moore's Law: performance doubles every 18 months at constant cost. In 10 years ca. 100x increase.
- I.e., in 10 years, a PC has caught up with a 100 CPU machine
- Or, a scientist that can efficiently use a 100 CPU machine is 10 years ahead of a scientist using working on a single PC














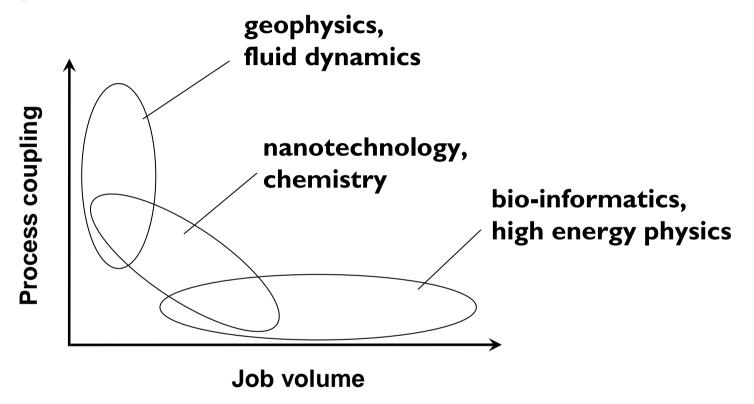
Job volume





OCTUS Application vs. Hardware

Application profile:









Oct I, 2005 – Sept. 30, 2006

Organisation		Discipline		Funding	
met.no	24%	geophysics	40%	NORKLIMA	16%
UiO	24%	chemistry	34%	University	 6%
UiT	17%	physics	13%	SFF / SFI	10%
UiB	12%	•••		EU	9%
NERSC	8%			NANOMAT	8%
NTNU	7%			FRINAT	7%
• • •				YFF	6%

Between 55-65 active projects

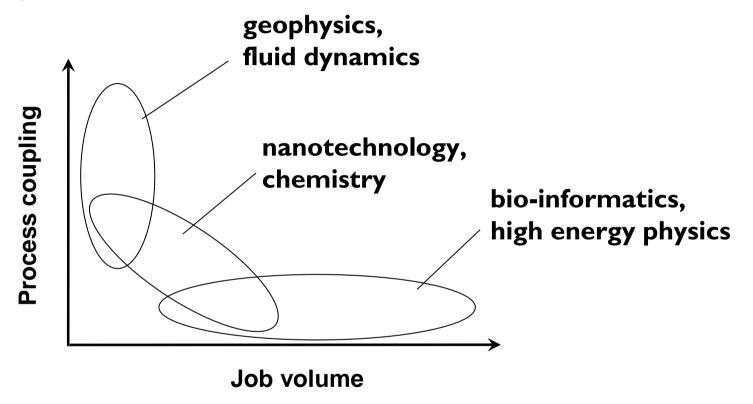
Ca. 200 TB archived data (mostly climate)



. . .

OCTUS Application vs. Hardware

Application profile:

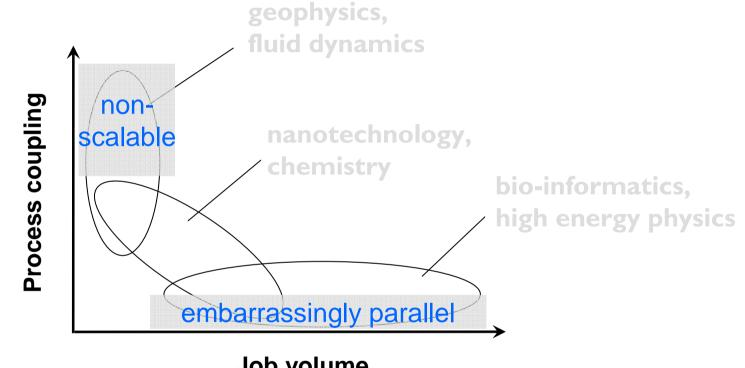






notur Application vs. Hardware

Application profile:



Job volume

non-scalable : bandwidth / latency bound applications embarrassingly parallel : many independent tasks

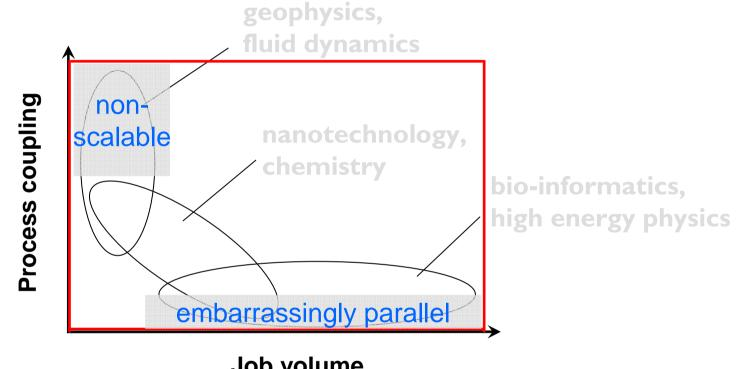


eVITA forskermøte 30-01-2007



notur Application vs. Hardware

Hardware profile:



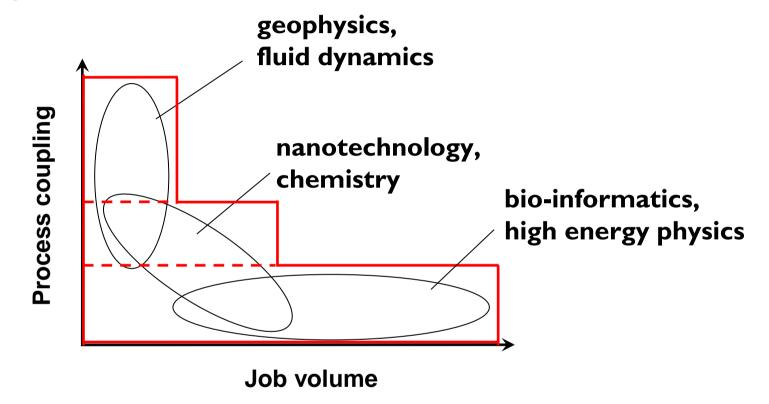
Job volume





notur Application vs. Hardware

Hardware profile:

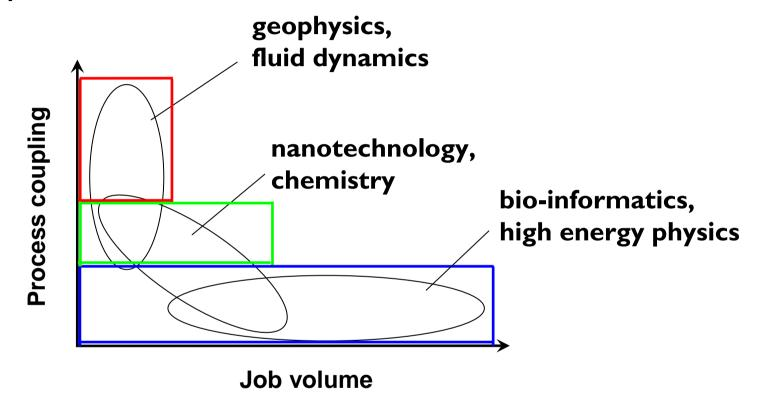


: cover what is needed (multiple machines)



notur Application vs. Hardware

Hardware profile:



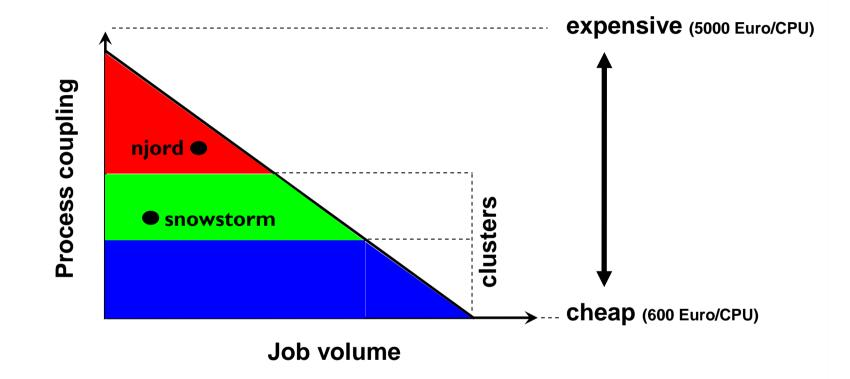
- capacity: clusters with default node interconnect (embarrassingly parallel, MPI)
- capacity: clusters with fast node interconnect (MPI)
- capability: massively parallel platforms (MPI), shared-memory (OpenMP)



eVITA forskermøte 30-01-2007

OCTUS Application vs. Hardware

Performance pyramid:



- capacity: clusters with default node interconnect (embarrassingly parallel, MPI)
- capacity: clusters with fast node interconnect (MPI)
- capability: massively parallel platforms (MPI), shared-memory (OpenMP)





hardware 77

Image: NTNU7 Tflop/snjord.hpc.ntnu.no
992 power5+ CPUs, 2 TB memory, 70 TB disk







11/2006



hardware





The Snowstorm Cluster

HP rx4640: 408 Itanium2 CPUs, 408 GB Memory, 30 TB Disk Infiniband interconnect, ROCKS Cluster Distribution 09/2005



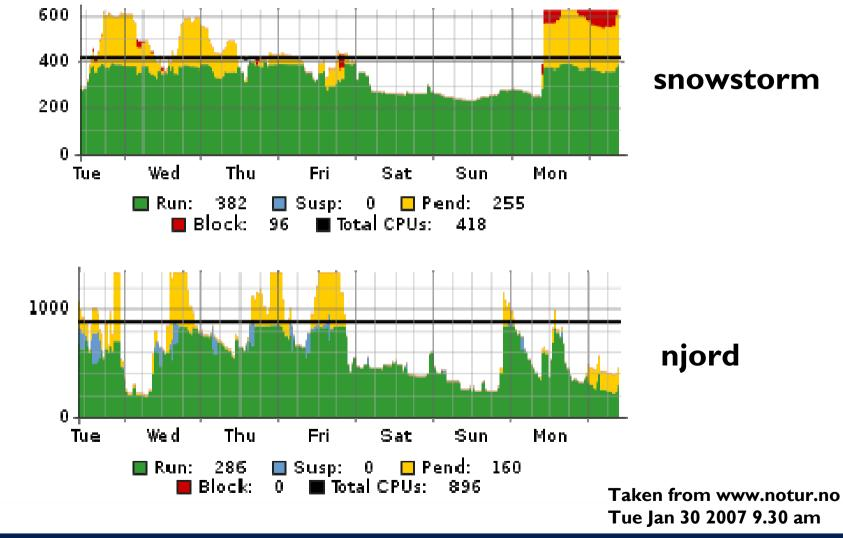






hardware

Status:











Partner	System	CPU	#CPUs	#Gflops	until			
Notur installations								
NTNU	SGI Origin 3800	r14000	896	000	12/2006			
UIB	IBM p690 Regatta	power4	96	499	03/2007			
UIB	IBM 1300 cluster	Pentium	64	80	03/2007			
UIO	HP SuperDome	Itanium2	64	384	09/2007			
UIT	HP rx4640	Itanium2	418	2300	09/2008			
NTNU	IBM p575+	power5+	992	7000	11/2010			

Expansion 01/2007 for WLCG, ca 120 CPUs, 135 TB storage Expansion 2H2007 with new resource

Local clusters								
UiB	IBM el 350 cluster	AMD	172	825				
UiO	Dell cluster	Xeon	384	2200				
NTNU	Dell cluster	Xeon	64					







future hardware

New investments:

- User needs
- What type of hardware is already in operation
- Vendor roadmaps
- Available funding
- Location of the resource, total size of machine park, ...

Trends in hardware:

- Heat problems prevent increase in clock-speed : multi-core
- Hardware investments in coming years will have > 1000 cores

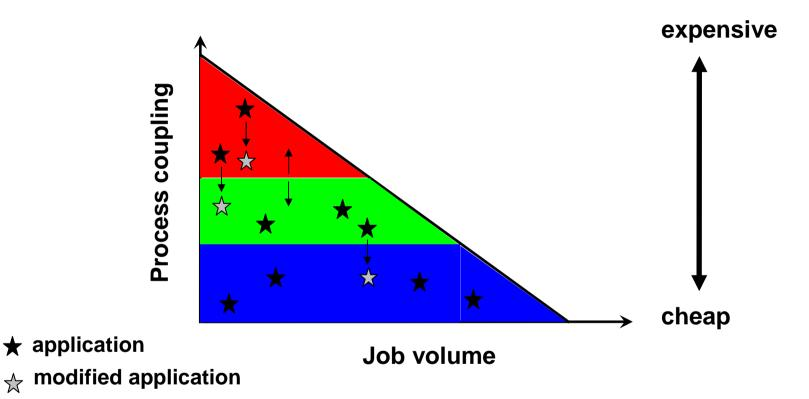
Software:

- Problem/Model sizes increase
- Need to improve scalability of software





Performance pyramid:



Application support: by investing x Mkr in competence, one can save y Mkr on hardware, x<y. More realistic, one can use existing resources for more/larger computations, larger/finer models



eVITA forskermøte 30-01-2007





advanced support

Aim is to provide high-level assistance

- enable scientist to focus (better) on science
- increase job throughput / scientific productivity
- optimize utilization of expensive resources
- complex application enabling

Targets

- User groups with large computational/storage demands
- Groups with no experience in using high-end resources

Examples: scalability, performance improvement, usability, software development (limited)

September 2006 : 22 applications received, 11 approved February 22, 2007 : deadline on-going call



advanced support

Bjørn Angelsen, Department of Circulation and Imaging, NTNU

- 3D nonlinear wave propagation in heterogeneous media in ultrasound

Laurent Bertino, Nansen Environmental and Remote Sensing Center

- Reducing the memory requirements of EnKF and HYCOM-NORWECOM

Tore Børvik, Department of Structural Engineering, NTNU

- Tuning LS-DYNA on the new IBM system in Trondheim

Finn Drabløs, Department of Cancer Research and Molecular Medicine, NTNU

- Optimisation and porting of code for OrthoMCL

Helge Drange, Bjerknes Centre for Climate Research, UiB

- Adaptation of the Bergen Climate Model to cluster type computer systems

Olav Holberg, Holberg Research AS

notur

- Efficient utilization of HPC clusters for the ANIVEL project

Trond Iversen, Department of Geosciences, UiO

- Porting the CAM-Oslo model to new computers

Signe Kjelstrup, Department of Chemistry, NTNU

- Parallelization of the forces calculation in ZEO-GAS

Arvid Lundervold, Department of Biomedicine, UiB

- Quantitative brain imaging in health and disease

Knut Helge Midtbø, Meteorological Institute

- Improved quality and unparalleled regularity of met.no operational atmospheric forecasts

Bjørnar Pettersen, Department of Marine Technology, NTNU

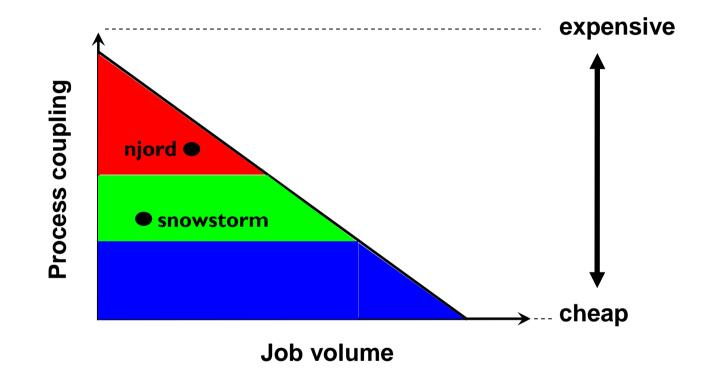
- Improving the parallel performance of the CFD code Vista







Performance pyramid:



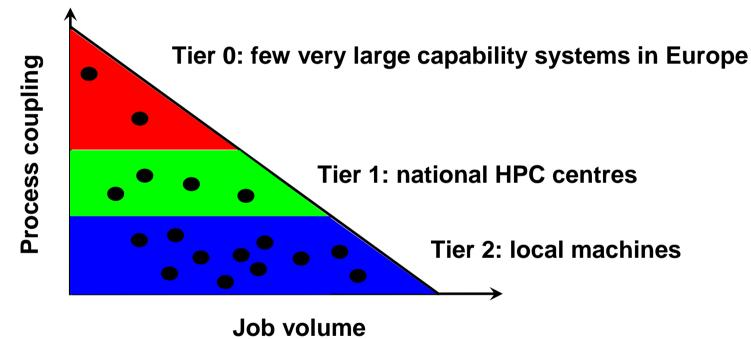
- capacity: clusters with default node interconnect (embarrassingly parallel, MPI)
- capacity: clusters with fast node interconnect (MPI)
- capability: massively parallel platforms (MPI), shared-memory (OpenMP)



eVITA forskermøte 30-01-2007

OCT Application vs. Hardware

European performance pyramid:



• machine

- capacity: clusters with default node interconnect (embarrassingly parallel, MPI)
- capacity: clusters with fast node interconnect (MPI)
- capability: massively parallel platforms (MPI), shared-memory (OpenMP)



eVITA forskermøte 30-01-2007







Data stored 'right next' to facility where data is needed/generated

 \rightarrow Explicit duplication of data by user (data management by user) \rightarrow Machine-specific data formats (portability issues)

Ca. 300 TB data archived (mostly climate)

Better attention to storage:

I. Decoupling of data/storage from computer \rightarrow distributed solutions

- 2. Optimize location of data (repositories, replication, ...)
- 3. Long-term storage of data (surviving shifts in technology)

Better attention to storage management coincides with upgrade of the national research network from 2.5 Gbit/s to 10 Gbit/s

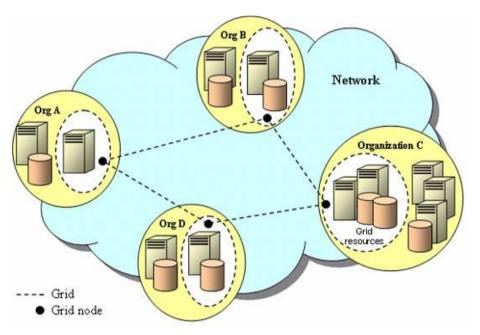


NorGrid – Norwegian Grid Infrastructure

Grid is concerned with connecting resources and providing end-user functionalities for resource scheduling ('moving applications around') and data management ('moving data around') for a variety of disciplines

NorGrid:

- Deploy and operate a reliable grid on existing infrastructure
- Provide bigger and better resources than provided by a single machine
- Deploy services for sharing, collecting, retrieving data and distributed data management



Close coupling with Notur and Nordic, European projects: NDGF, SweGrid, M-grid, KnowARC, EGEE, SIRENE, FEIDE, GigaCampus, ...



NorGrid – Norwegian Grid Infrastructure

Characterization (Foster):

- Coordinates resources that are not subject to centralized control
- Uses standard open general-purpose protocols and interfaces
- Delivers non-trivial qualities of service.

Keywords: sustainability, availability, security, scalability, performance, (meta)data management, resource discovery, information services

Virtualization: decouple hardware resources from the applications running on it: allows dynamic and flexible management of work load and data

I. Job brokering: user submits job to 'the grid' (with well-defined constraints)

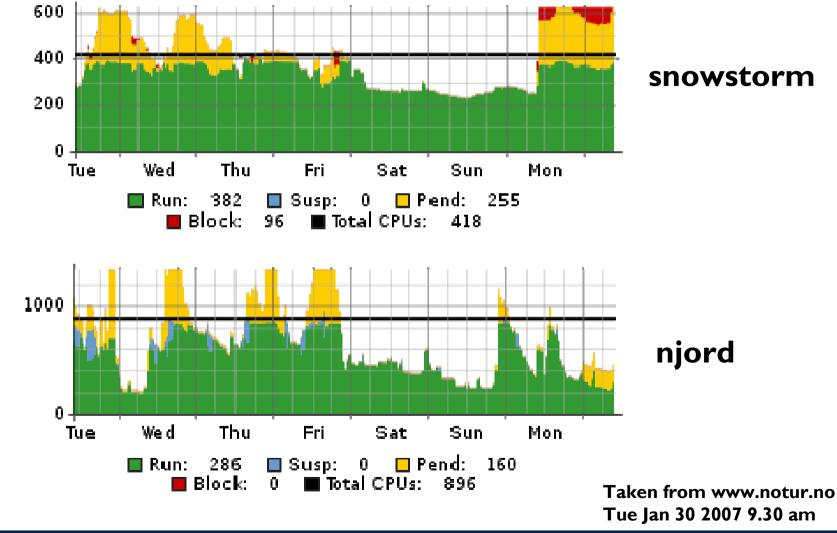
2. Location of data transparent to application: physical location of data is replaced by logical location: spread out data is visible as a regular homed directory; fast staging techniques to get on time data to/from the application

3. Advanced services to collect, gather, share and publish data



NorGrid – Norwegian Grid Infrastructure

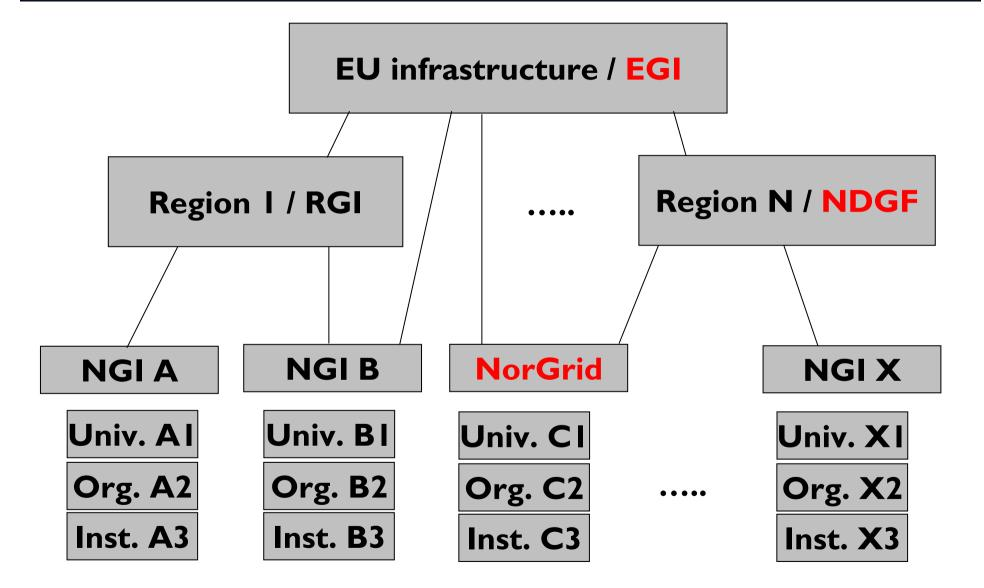
Job brokering for resource scheduling:





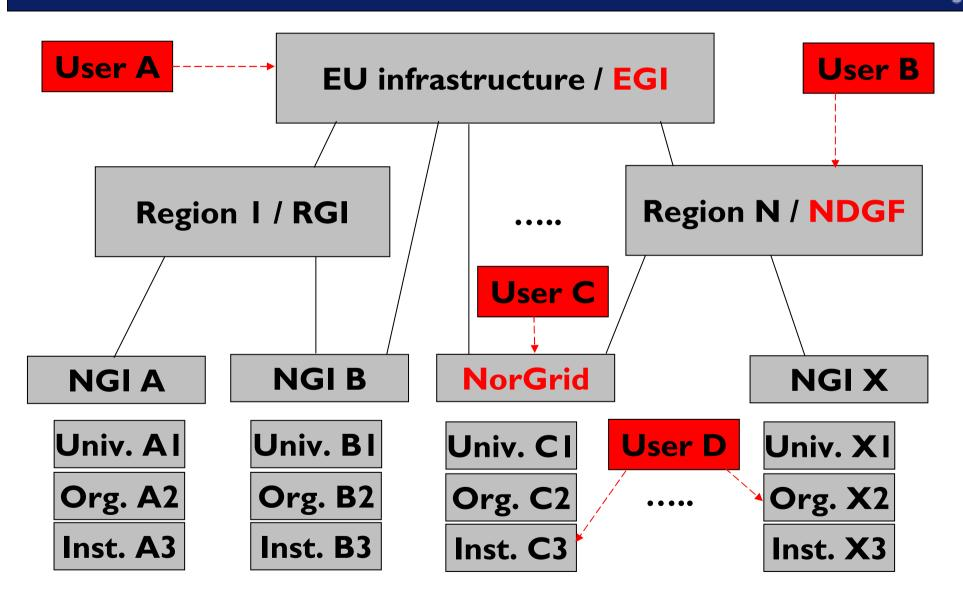


EGI - European Grid Infrastructure





EGI - European Grid Infrastructure





Grid application: LHC accelerator

The Large Hadron Collider (LHC) at CERN is a particle accelerator which will probe deeper into matter than ever before. Due to switch on in 2007, it will ultimately collide beams of protons at an energy of 14 TeV. Beams of lead nuclei will be also accelerated, smashing together with a collision energy of 1150 TeV.

I TeV is roughly the energy of motion of a flying mosquito... What makes the LHC so extraordinary is that it squeezes energy into a space about a **million million** times smaller than a mosquito...

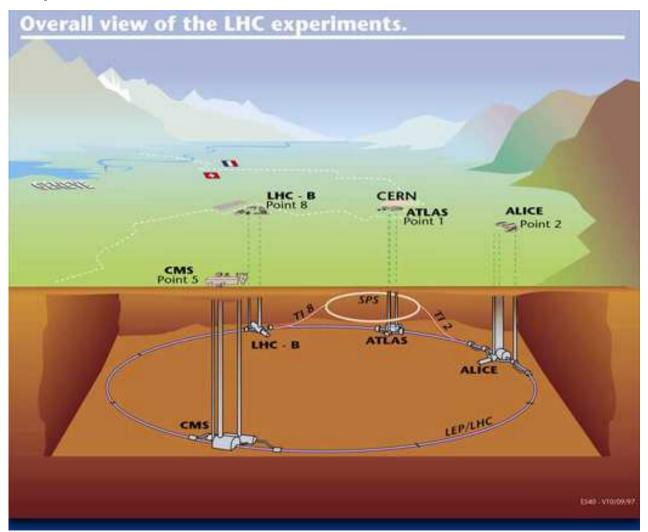
LHC uses superconductivity. LHC operates at 300 degrees below room temperature. Data will be collected as of April 2008.



LHC accelerator



Five experiments: ATLAS, ALICE, CMS, LHCb, TOTEM







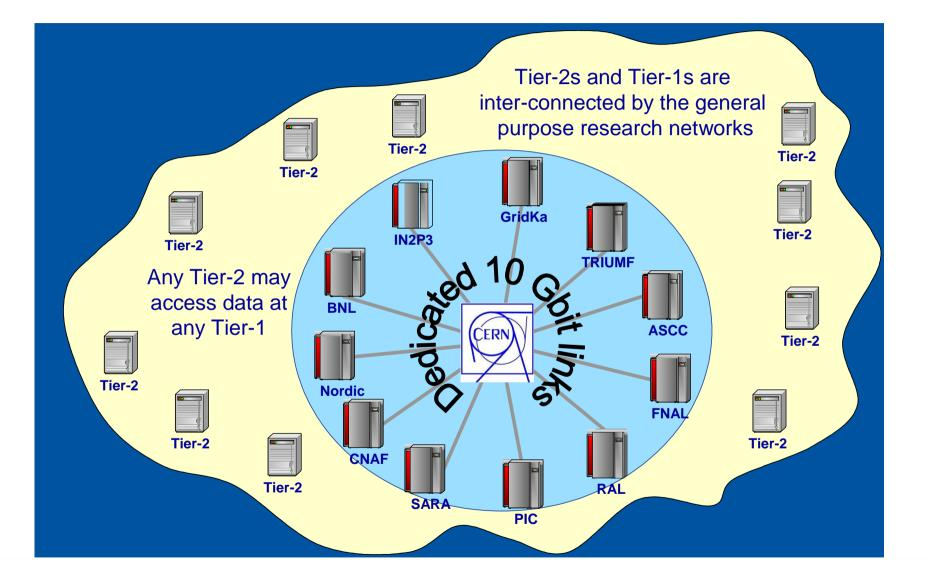
WLCG - Hierarchy

- Tier-0 (CERN)
 - ◆ Records RAW data (1.25 GB/s ALICE)
 - Distributes second copy to Tier-1s
 - Calibrates and does first-pass reconstruction
- Tier-I centres (II defined)
 - Manages permanent storage RAW, simulated, processed
 - Capacity for reprocessing and analysis
- Tier-2 centres (~ 100 identified)
 - Monte Carlo event simulation
 - End-user analysis
- Tier-3 (hundreds, local resources)



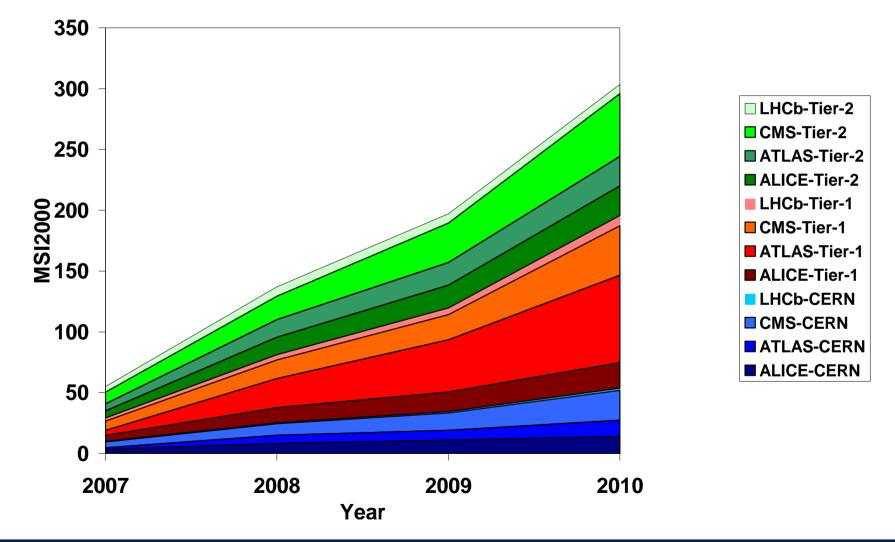


WLCG - Tier-0-I-2 connectivity



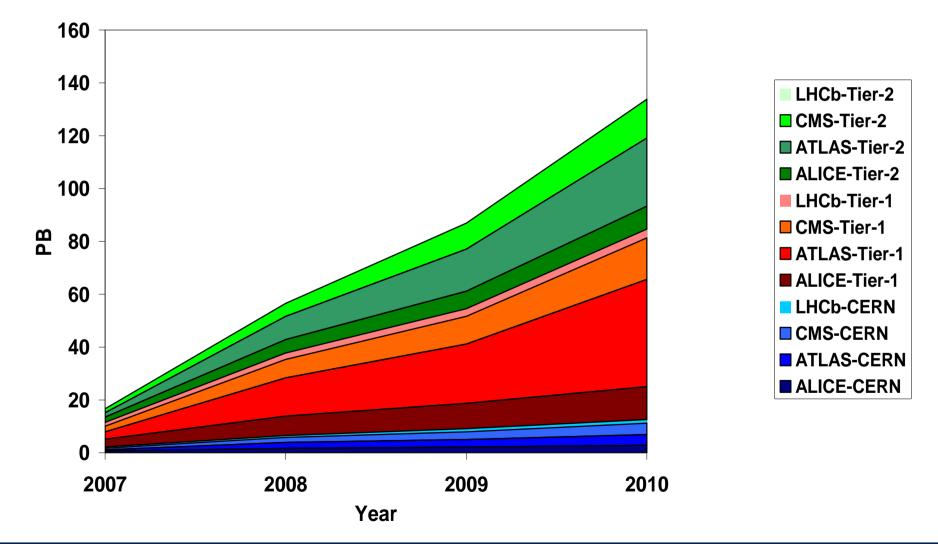


WLCG - CPU requirements



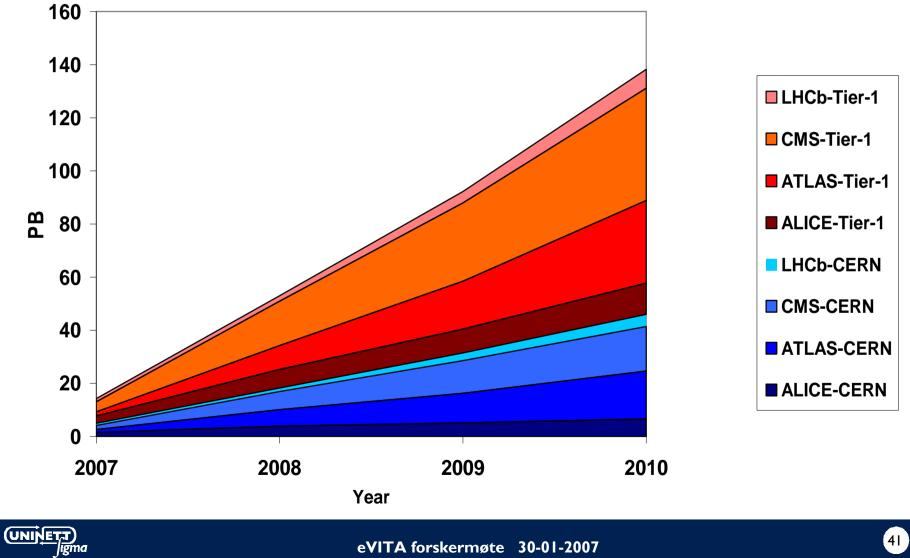


WLCG - Disk requirements

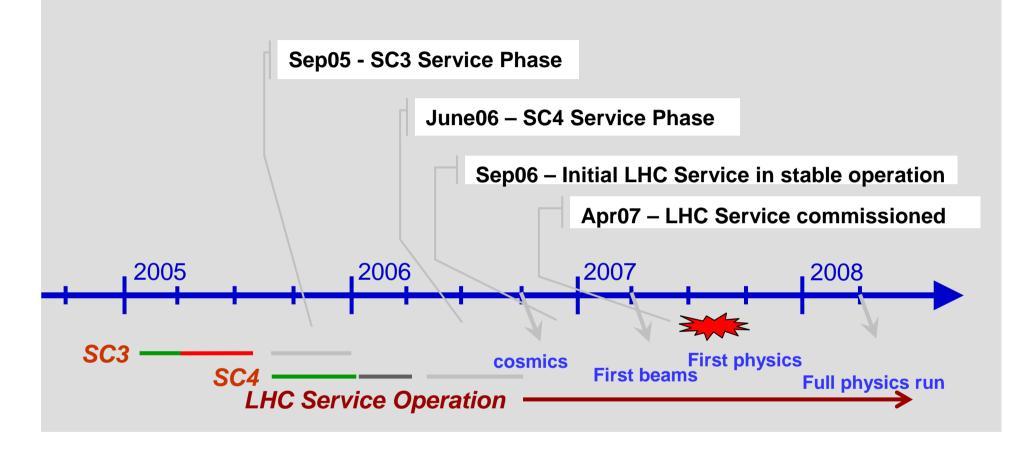




WLCG - Tape requirements



LHC timeline







NDGF



The Nordic Data Grid Facility is a collaboration between Denmark, Finland, Norway, Sweden.

Motivation: to ensure that researchers in the Nordic countries can create and participate in computational challenges of scope and size unreachable for the national research groups alone.

NDGF is a **production grid** facility that leverages existing, national computational resources and grid infrastructures.

The first 'customer' is the High Energy Physics community through the operation of the Nordic Tier-I.

Legal entity of NDGF is NORDUnet (Kastrup) ... www.ndgf.org





Phase I 2003-2005, pilot project with four postdocs Phase II started June 2006, prepare for LHC experiments

Partners in Tier-I:

- CSC, Espoo, Finland
- Niels Bohr Institute, Copenhagen, Denmark
- NSC, Linköping, Sweden
- HPC2N, Umeå, Sweden
- PDC, KTH, Stockholm, Sweden
- University of Bergen, Norway
- University of Oslo, Norway

Additional Tier-2 partners to be defined



Nordic Tier-I



Nordic Tier-I commitments for LHC (ALICE/ATLAS/CMS)

	2006	2007	2008	2009	2010
CPU (kSI2K)	520	1340	2610	3470	4280
Disk (Tbytes)	160	440	890	1500	2200
Tape (Tbytes)	240	435	872	1500	2260
WAN (Mbits/sec)	2000	5000	10000	20000	20000





Nordic Tier-I



Norwegian contribution is derived from 20% of Nordic Tier-I:

	2006	2007	2008	2009	2010
CPU (kSI2K)	264	528	694		
Disk (Tbytes)	75	200	325		
Tape (Tbytes)	60	160	260		
WAN (Mbits/sec)	2500	10000			

UiB and UiO host Tier-I resources for Norway

Definition of Norwegian Tier-2 in April 2007





Further information

www.notur.no sigma@uninett.no





47